

2023 State of Children's Health

COUNTIES BY THE NUMBERS

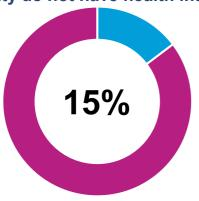
Crawford County

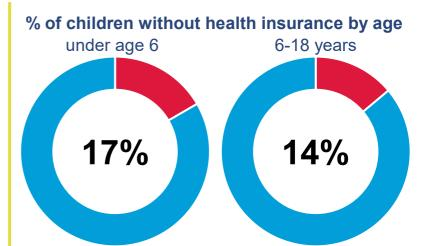
Rural-Mix

Children (under age 21) living in the county

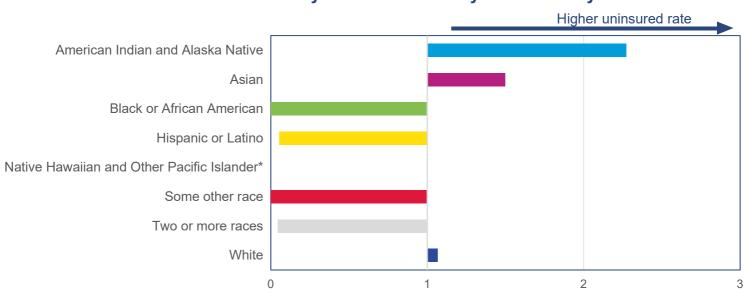
<u>20,789</u>

% of all children (under age 19) in the county do not have health insurance





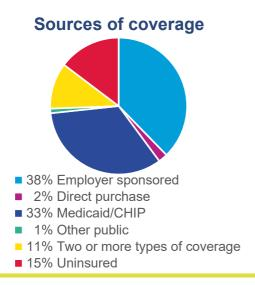
Children more likely to be uninsured by race/ethnicity

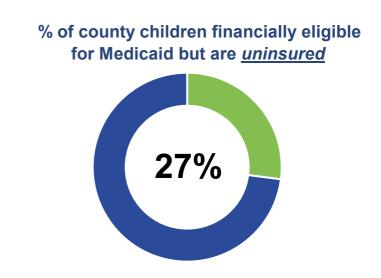


Bars to the right of 1.1 show overrepresentation, meaning the uninsured rates are higher than expected based on the proportion of this race within the county's child population. An index of 1.0 indicates no disproportionality. Bars to the left of 1.0 indicate underrepresentation, meaning the uninsured rates are lower than expected.

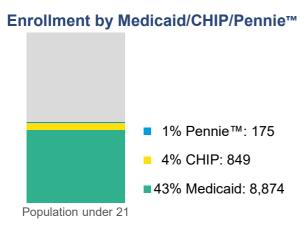
The index is based on American Community Survey 5-year estimates (2017-2021).

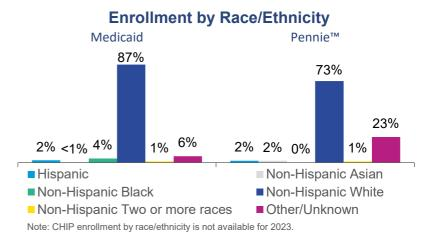
^{*} No child population of this race exists in the county.





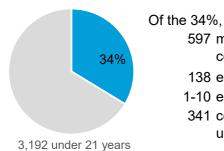
Enrollment in Publicly Funded or Supported Health Insurance (September 2023)



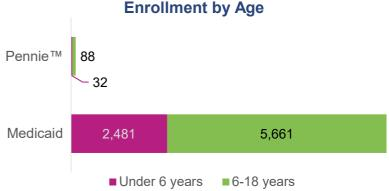


Medicaid Unwinding Data: Under 21 years

34% of 3,192 renewals have been processed



597 maintained Medicaid coverage 138 enrolled in CHIP 1-10 enrolled in Pennie™ 341 coverage is unknown



Note: CHIP enrollment by age is not available for 2023. Young adults age 19-20 are also enrolled through Pennie™.

Health Insurance Plans Available in Crawford County

Medicaid: Physical: AmeriHealth Caritas PA, Geisinger, Health Partners, UPMC

Behavioral: Carelon Health of PA, Inc

CHIP: Aetna, Geisinger, Highmark, UnitedHealthcare, UPMC

Pennie™: Highmark, UPMC



