

### 2023 State of Children's Health

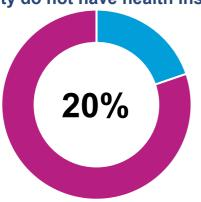
# **COUNTIES BY THE NUMBERS**

## **Juniata County**

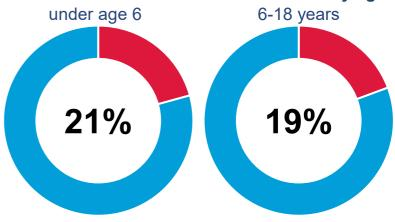
Rural

Children (under age 21) living in the county

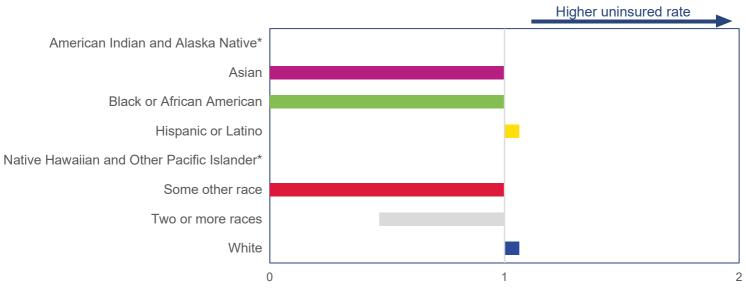
% of all children (under age 19) in the county do not have health insurance







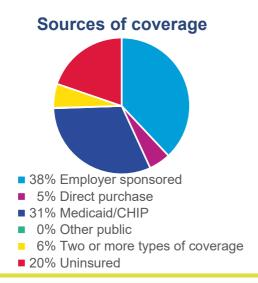
#### Children more likely to be uninsured by race/ethnicity

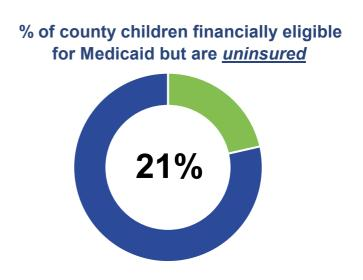


Bars to the right of 1.1 show overrepresentation, meaning the uninsured rates are higher than expected based on the proportion of this race within the county's child population. An index of 1.0 indicates no disproportionality. Bars to the left of 1.0 indicate underrepresentation, meaning the uninsured rates are lower than expected.

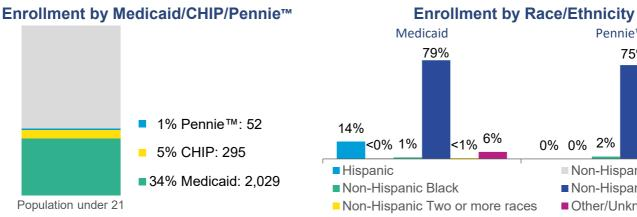
The index is based on American Community Survey 5-year estimates (2017-2021).

<sup>\*</sup> No child population of this race exists in the county.





#### **Enrollment in Publicly Funded or Supported Health Insurance** (September 2023)



## Medicaid Unwinding Data: Under 21 years

30% of 827 renewals have been processed 30% 827 under 21 years

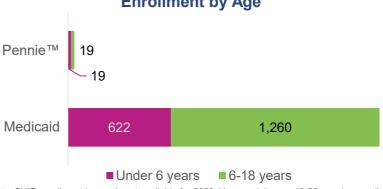
Of the 30%. 141 maintained Medicaid coverage 41 enrolled in CHIP 1-10 enrolled in Pennie™

67 coverage is unknown

#### 23% 0% 0% 2% 0% ■ Non-Hispanic Asian ■ Non-Hispanic White Other/Unknown Note: CHIP enrollment by race/ethnicity is not available for 2023. **Enrollment by Age**

Pennie™

75%



Note: CHIP enrollment by age is not available for 2023. Young adults age 19-20 are also enrolled through Pennie™.

#### **Health Insurance Plans Available in Juniata County**

■ Medicaid: Physical: AmeriHealth Caritas PA, Geisinger, Health Partners, UPMC

Behavioral: Community Care Behavioral Health Organization

Capital Blue Cross, Geisinger, Highmark, UPMC ■ CHIP:

Pennie™: Capital Blue Cross, Geisinger, Highmark











