

### 2023 State of Children's Health

## **COUNTIES BY THE NUMBERS**

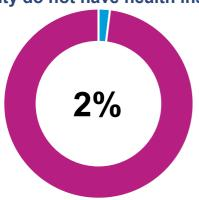
### **Pike County**

Rural

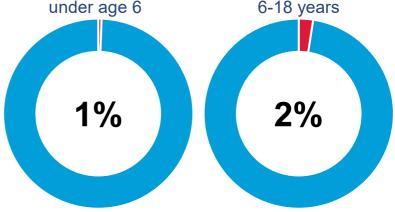
Children (under age 21) living in the county

13,026

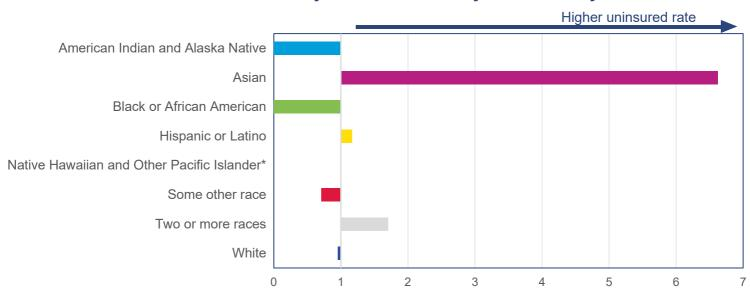
% of all children (under age 19) in the county do not have health insurance







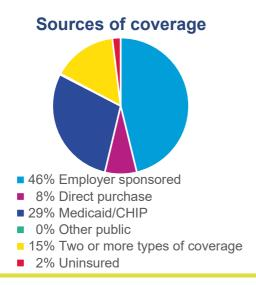
#### Children more likely to be uninsured by race/ethnicity



Bars to the right of 1.1 show overrepresentation, meaning the uninsured rates are higher than expected based on the proportion of this race within the county's child population. An index of 1.0 indicates no disproportionality. Bars to the left of 1.0 indicate underrepresentation, meaning the uninsured rates are lower than expected.

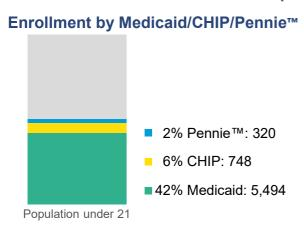
The index is based on American Community Survey 5-year estimates (2017-2021).

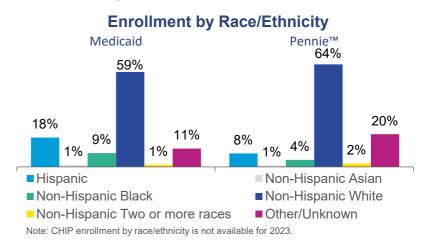
<sup>\*</sup> No child population of this race exists in the county.



# % of county children financially eligible for Medicaid but are uninsured

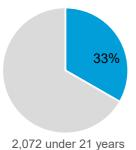
### **Enrollment in Publicly Funded or Supported Health Insurance** (September 2023)





### Medicaid Unwinding Data: Under 21 years

33% of 2,072 renewals have been processed





Of the 33%. 361 maintained Medicaid coverage 135 enrolled in CHIP 15 enrolled in Pennie™ 179 coverage is unknown



Note: CHIP enrollment by age is not available for 2023. Young adults age 19-20 are also enrolled through Pennie™.

### **Health Insurance Plans Available in Pike County**

■ Medicaid: Physical: AmeriHealth Caritas PA, Geisinger, Health Partners, UPMC

Behavioral: Community Care Behavioral Health Organization

Geisinger, Highmark, UnitedHealthcare CHIP:

Pennie™: Geisinger, Highmark



