

2023 State of Children's Health

COUNTIES BY THE NUMBERS

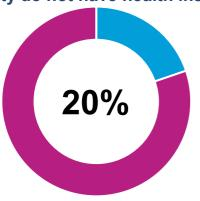
Snyder County

Rural-Mix

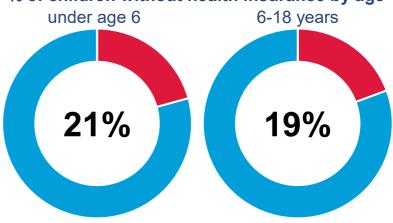
Children (under age 21) living in the county

11,107

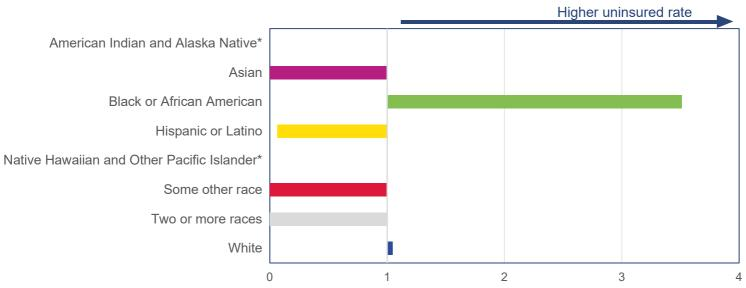
% of all children (under age 19) in the county do not have health insurance







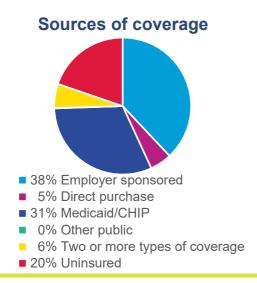
Children more likely to be uninsured by race/ethnicity

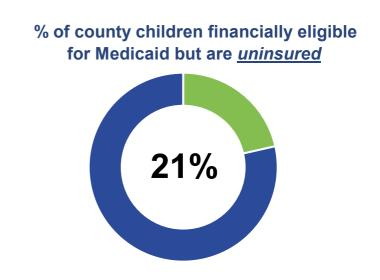


Bars to the right of 1.1 show overrepresentation, meaning the uninsured rates are higher than expected based on the proportion of this race within the county's child population. An index of 1.0 indicates no disproportionality. Bars to the left of 1.0 indicate underrepresentation, meaning the uninsured rates are lower than expected.

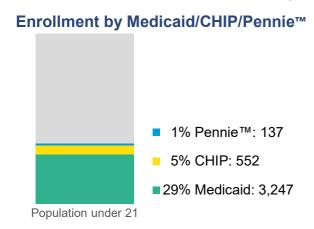
The index is based on American Community Survey 5-year estimates (2017-2021).

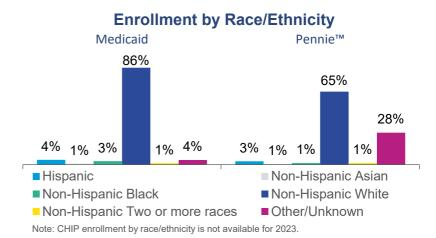
^{*} No child population of this race exists in the county.





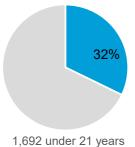
Enrollment in Publicly Funded or Supported Health Insurance (September 2023)





Medicaid Unwinding Data: Under 21 years

32% of 1,692 renewals have been processed



Of the 32%,
277 maintained Medicaid
coverage
125 enrolled in CHIP
1-10 enrolled in Pennie™
143 coverage is
unknown

Pennie™ 71 36 Medicaid 910 2,101 ■Under 6 years ■6-18 years

Note: CHIP enrollment by age is not available for 2023. Young adults age 19-20 are also enrolled through Pennie™.

Health Insurance Plans Available in Snyder County

Medicaid: Physical: AmeriHealth Caritas PA, Geisinger, Health Partners, UPMC

Behavioral: Community Care Behavioral Health Organization

CHIP: Capital Blue Cross, Geisinger, Highmark, UPMC

■ Pennie™: Capital Blue Cross, Geisinger, Highmark, UPMC











